# Synthesis and Characterization of Multi-Purpose Functional Transport Materials

**Julia Trowbridge** 

## 2019 PARADIM REU Intern @ Johns Hopkins

Intern Affiliation: Chemistry, Colorado State University

Program: 2019 Platform for the Accelerated Realization, Analysis, and Discovery of Interface Materials Research Experience for Undergraduates Program at Johns Hopkins University (PARADIM REU @ Johns Hopkins)

PARADIM REU Principal Investigator: Dr. Tyrel M. McQueen, Department of Chemistry, Department of Physics and Astronomy, Department of Materials Science and Engineering, Johns Hopkins University

PARADIM REU Mentors: Dr. W. Adam Phelan, Department of Chemistry, Johns Hopkins University; Lucas A. Pressley, Department of Chemistry, Johns Hopkins University

Primary Source of PARADIM REU @ Johns Hopkins Funding: Support for PARADIM is provided under NSF Grant # DMR-1539918 as part of the Materials Innovation Platform Program

Contact: chapin13@rams.colostate.edu, paradim@jhu.edu

Website: http://cnf.cornell.edu/education/reu/2019

Primary PARADIM Tools Used: Laser diode floating zone, Spark plasma sintering instrument

### **Abstract:**

Understanding the intricacies of electronic phenomena in new functional transport materials will give greater insight into fundamental understandings and applications of materials. The materials investigated have interesting properties leading to applications in quantum computing in the case of topological Kondo Insulator candidate YbB<sub>12</sub> and waste heat recovery for the new thermoelectric Cu<sub>2</sub>GeZnTe<sub>4</sub>. Previous reports have shown YbB<sub>12</sub> as having quantum properties, but with the synthesis of this compound being difficult, these quantum phenomena could possibly be attributed to material defects rather than the intrinsic properties of the YbB<sub>12</sub>. By using PARADIM's laser diode floating zone furnace to grow single crystals of the Kondo Insulator, the instrument allows for a well-defined heating profile for a higher quality synthesis. The quality of the material can be assessed through X-ray diffraction and Laue measurements, and the materials quantum properties tested through various electronic and magnetic property measurements. The desired chemical composition of Cu<sub>2</sub>GeZnTe<sub>4</sub> was determined using a database called TE Design Lab, which consists of theoretical and experimental data of potential quality thermoelectric materials gathered by Dr. Eric Toberer. Because of the low temperature barrier for synthesizing the isostructural compound to the Cu,-II-IV-VI<sub>4</sub> family of thermoelectrics, the Cu<sub>2</sub>GeZnTe<sub>4</sub> is synthesized and densified using spark plasma sintering to further determine its thermal and electrical conductivity.

#### **Summary of Research:**

Ytterbium dodecaboride (YbB<sub>12</sub>) rods were made by pressurizing Yb<sub>2</sub>O<sub>3</sub> and B powder in stoichiometric proportions in accordance to the reaction  $Yb_2O_3 + 27B$  $\rightarrow$  2YbB<sub>12</sub> +  $\uparrow$  3BO. The rods were pressurized through vacuum, hydrostatic press and sintered using xenon lamps. Feed and seed rods were then set up with a molar equivalent of a YbB<sub>30</sub> pellet on top of the seed rod to stabilize the growth for the floating zone crystal growth. The top of the seed rod is then melted, the two rods are connected and slowly moved through the floating zone in order to grow a single crystal, which is verified through powder X-ray diffraction, single crystal X-ray diffraction and Laue measurements. To determine the quality of the crystal, preliminary measurements, like heat capacity, were conducted for comparison to literature values.

To prepare the thermoelectric material  $Cu_2GeZnTe_4$ , the ternary  $Cu_2GeTe_3$  and the binary ZnTe we synthesized from retrospective metal elements and melted in a vacuum sealed in a glass quartz tube, with the ternary in a boron nitride crucible. The purity of the ternary and binary were confirmed with powder X-ray diffraction, then the two compounds were ground together in stoichiometric proportions and put into a graphite crucible to put into a spark plasma sintering instrument in order to synthesize and densify the compound for resistivity measurements.

The purity of the compound was confirmed from powder X-ray diffraction, which confirmed reactions up to 90% completion.

## **Results and Conclusions:**

A single crystal of  $YbB_{12}$  was confirmed as a pure, single crystal of the compound and the heat capacity measurements proved to be similar to literature measurements, with a slight peak at around 4 K from the presence of helium. The powder X-ray diffraction pattern of  $Cu_2ZnGeTe_4$  confirmed that the reaction progressed to 90% by weight, leaving room for improvement in this synthesis.

#### **Future Work:**

Future work for the Kondo Insulator YbB<sub>12</sub> includes various structural, electronic and magnetic measurements on each lattice surface in order to determine the presence of a magnetic surface state or the creation of an insulative state from the hybridization of d and f orbitals, and to determine which surface these state's potentially exist in.

Future work for the thermoelectric material  $Cu_2 ZnGeTe_4$  includes perfecting the synthesis of the compound and then measuring structural and electronic properties through measurements like heat capacity, resistivity and thermal conductivity.

#### **Acknowledgements:**

Acknowledgements are extended to: Ashlee Hauble, Karl Koster, Arthur Lin, Vanessa Meschke, Nicholas Ng, Dr. Mazime Siegler, Dr. Eric Toberer, and Linxi Xu. This material is based upon work supported by the NSF Platform for the Accelerated Realization, Analysis, and Discovery of Interface Materials (PARADIM) under Cooperative Agreement No. DMR-1539918 as part of the Materials Innovation Platform Program. SciServer is funded by the NSF award ACI-1261715.

#### **References:**

- Dzero, M., Xia, J., Galitski, V., and Coleman, P. (2016). Topological Kondo Insulators. Annual Review of Condensed Matter Physics, 7(1), 249-280.
- [2] Gorai, P., Gao, D., Ortiz, B., Miller, S., Barnett, S. A., Mason, T., Toberer, E. S. (2016). TE Design Lab: A virtual laboratory for thermoelectric material design. Computational Materials Science, 112, 368-376.
- [3] Iga, F., Shimizu, N., and Takabatake, T. (1998). Single crystal growth and physical properties of Kondo insulator YbB<sub>12</sub>. Journal of Magnetism and Magnetic Materials, 177-181(PART 1), 337-338.
- [4] Parasyuk, O. V.; Olekseyuk, I. D.; Piskach, L. V. X-Ray Powder Diffraction Refinement of Cu<sub>2</sub>ZnGeTe4 Structure and Phase Diagram of the Cu<sub>2</sub>GeTe<sub>3</sub>-ZnTe System. J. Alloys Compd. 2005, 397, 169-172.
- [5] Zhang, X., and Zhao, L. D. (2015). Thermoelectric materials: Energy conversion between heat and electricity. Journal of Materiomics, 1(2), 92-105.

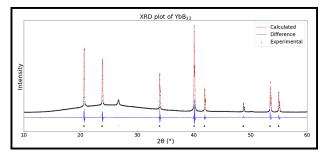
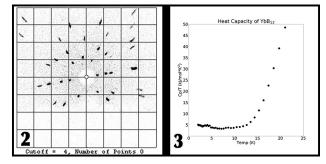


Figure 1: Powder X-ray diffraction of single crystal YbB<sub>12</sub>, demonstrating the purity of the sample. The peak at around 26 20. (°) represented by the pink marker is from the glass slide the sample rested on.



*Figure 2, left:* Laue single crystal measurements that determine the lattice plane in the crystal. *Figure 3, right:* Heat capacity of single crystal YbB<sub>12</sub> from 0 K to 25 K.

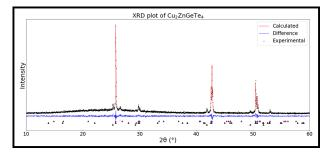


Figure 4: Powder X-ray diffraction of  $Cu_2 ZnGeTe_4$ , showing the reactions progression, where the purple markers denote the quaternary, the black markers denote the ternary and binary, and the pink marker denoting a trace amount of graphite in the sample.